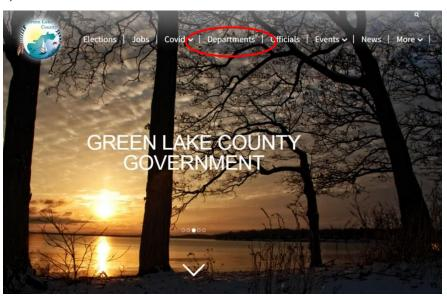


Online Tax Payment Instructions

Online payments are best made using Google Chrome.

Please visit: www.greenlakecountywi.gov

Step 1: Select **Departments**, select **Treasurer**



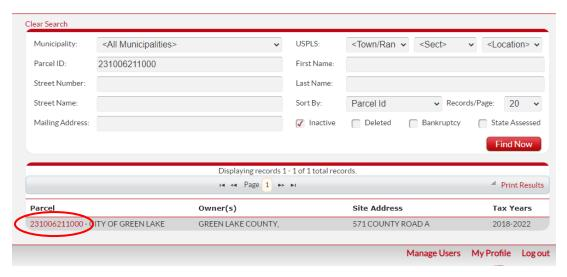
Step 2: Select Property Tax Payments, select Pay Taxes Here



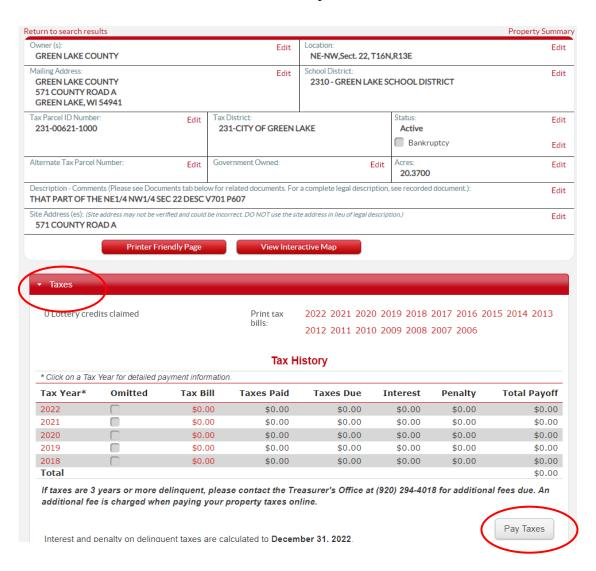
Step 3: Enter Parcel ID, select Find Now

funicipality:	<all municipalities=""></all>	✓ USPLS:	<town ran<="" th=""><th><sect></sect></th><th><location></location></th></town>	<sect></sect>	<location></location>
'arcel ID:	231006211000	First Na	ame:		
treet Number:		Last Na	me:		
treet Name:		Sort By	Parcel Id	∨ Recor	rds/Page: 20
Mailing Address:		√ Ina	ctive Deleted	Bankruptcy	State Assessed

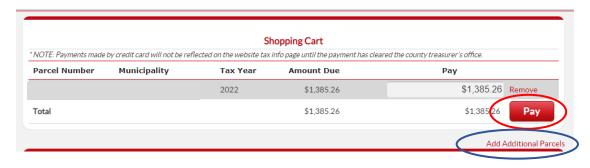
Step 4: Select Parcel ID shown in red on the left.



Step 5: Scroll down to the **Taxes** section, select **Pay Taxes** button.



Step 6: Enter/edit the amount and select **Pay**. To pay for more than one parcel, click the "**Add Additional Parcels**" link under the Pay button to search for the additional parcels.



Step 7: Follow prompts to enter payment information and to complete the transaction.

Convenience fee: credit card 2.39%; debit card \$3.95; electronic check \$1.50 (Checking account number and bank routing number needed.)